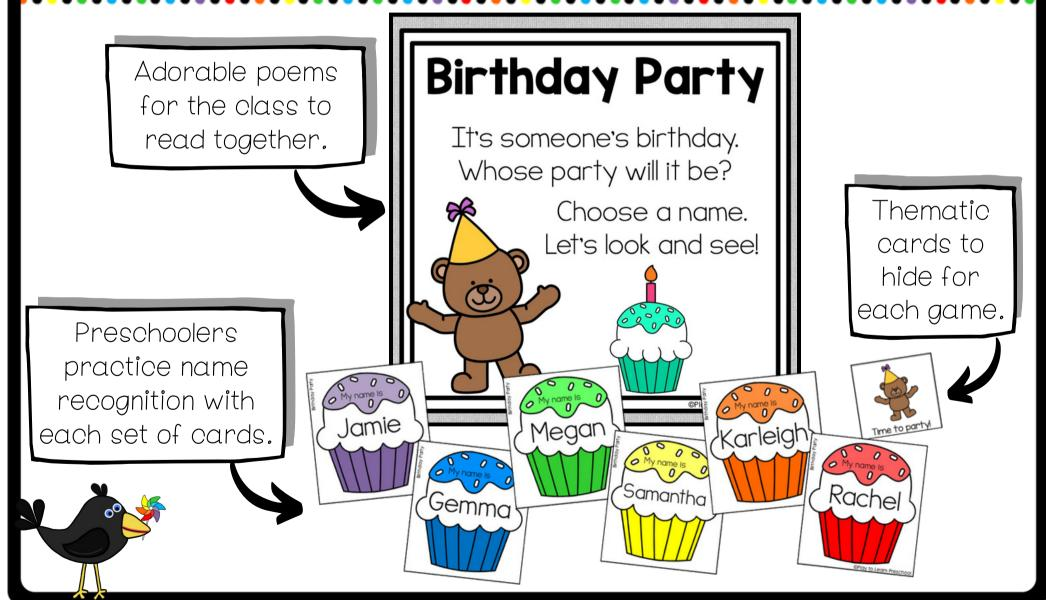
#### Everything is Planned for You!



©Play to Learn Preschool

## Save Time

	Class	ame in each	It will <b>automatically</b> create individualized name cards for each child!
Tį	ox. The name car as		My name is 0
۱.	Jamie	2. Gemma 4. Samantha	
3.	Erin		/ Jamie / Gemma / Erin /
5.	Karleigh	6. Terrell	
7.	1 dep	8. Joslynn	
<i>n</i> .	D. midon	IO. Isaac	
	alashania	12. Kody	
-	<ol> <li>Jadyn</li> </ol>	H. Torrance	My name is 0 My name is 0 My name is 0
_	5. Ryder	16. Lucas	
-		18. Allie	Samantha S Karleigh S C Terrell S
	t antio	20. Colton	man man
		22. Marlee	
Ś	21. Denver	24. Kaitlyn	
	23. Chance	CPlay to Learn Preschool	©Play to Learn Preschool

©Play to Learn Preschool

### Helps to Promote Active Engagement


Red	Read the poem.					
	Unlock It!					
	The locks won't open. Who has the key? Pick a name. Let's look and see!					



Review the names with the class.

Unlock #	My name is	Unlock It	
	Julian		








Students select a piece by identifying a name to find the hidden item.

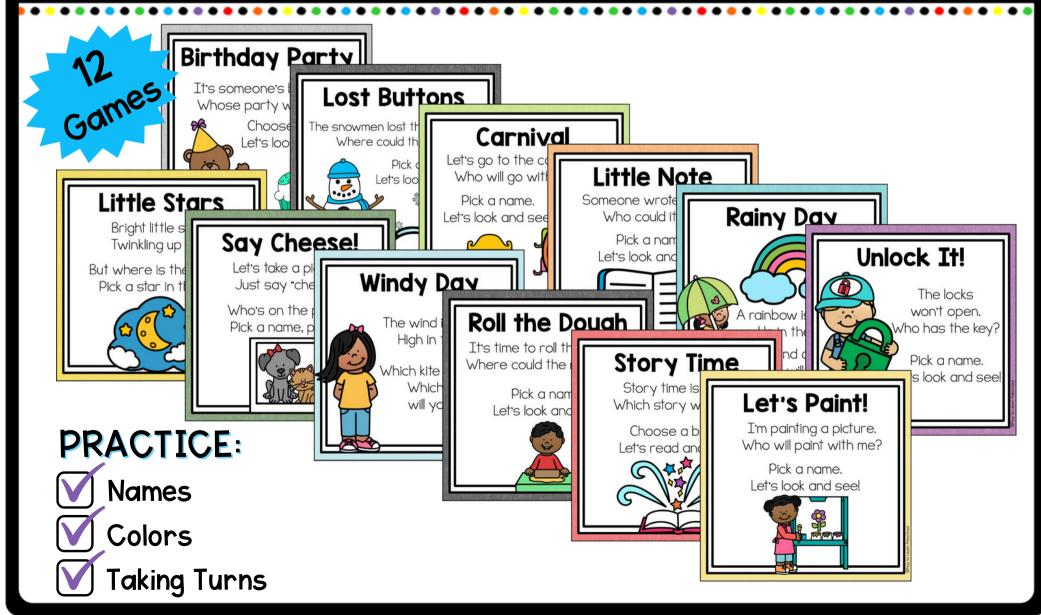


My name is Julian





# Engaging Themes



## Have fun playing and learning with your students!



Meet Jamie

Jamie is the founder and C.E.O of Play to Learn Preschool. She has her bachelor's degree in Early Childhood Education and a master's degree in reading education. She has taught in both public and private schools and works tirelessly to create meaningful and delightful preschool experiences for both her virtual and in-person preschool students.

#### Additional Resources:

