### Construction Preschool Unit



### 10 days of lesson plans



- 2 circle time activities each day
- Real-life photographs to spark discussion
- Daily extension ideas



### > 10 learning centers

- Literacy
- Math
- Fine Motor & Working Memory



# Everything is planned for you!

Introduction to activate prior knowledge.

Objectives

written in

kid-friendlu

language.

Real photographs with discussion prompts.

### **Tools**

Things That Help Us Build

It is important to have the right tools when building. A tool is used to make or repair something. Carpenters, builders, and even architects use many types of tools.

Objectives:

- The students will play with words, sounds, and rhymes.
- · The students will take on pretend roles.

#### **Activities:**

- Bring in real-life tools or toy tools (such as a plastic saw for safety purposes) to pass around the class. Ask students how they think each tool is used. Show the photographs and discuss as a class.
- Sing the song "This is the Way." Use the picture cards or tools to help with each verse.
- 3. Recite the poem "Johnny Hammers" with a steady beat. For each verse, students pretend to use the number of hammers in the poem. Begin by moving one hand like it has a hammer, then both hands, then move both hands.

#### Extension Idea:

A tool memory tray will work on concentration and memory skills. Put 4 – 6 small plastic tools on a tray. (screwdriver, hammer, level, pilers, safety goggles, etc.) Have students look away and remove one item. Students guess which item is missing

hen move both hands and stomp one foot, then both feet, and finally both hands, feet, and nod your head for five hammers.

Day 3
lesson

plans



Johnny Hammers

Johnny harmers with 1
One harmen
One ha

©Play to Learn Preschoo

Tools

Stevent the string
This is the noils.
Hit the noils.
Hit the noils.
This is the way
We hit the noils.
With a harmor!

What harmor!

What harmor!

Sorts, poems, carpet games,

and more!

Daily extension activities, including book

recommendations.

Step-by-step directions for each activity.

## Songs & Poems

#### Here Come the Workers!

The builders go to work The builders go to work Hi-ho construction site The builders go to work!



The excavator goes dig, dig, dig Dig, dig, dig, Dig, dig, dig.

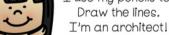
axacyctan goes dig, dig, dig h the mud.



### m an Architect

I use mu pencils To draw the lines, Draw the lines. Draw the lines.

I use mu pencils to Draw the lines.



#### Johnny Hammers

Johnny hammers with 1 hammer, One hammer, One hammer. Johnny hammers with 1 hammer. Then he uses 2.

Continue verses up to 5

Five hammers, Five hammers. Johnny hammers with 5 hammers, Then he takes a nap.







### Games & Activities



## Emergent Literacy








### Center Activities

#### **Writing Practice**




Visual Discrimination

Procton

Procton

#### Folder Games



Count & Clip Cards







...and MORE!

# Looking for More Circle Time Units?



### INE VI in 2022!

## Highly Anticipated!

I've been wanting to do
a theme on this but I
don't have the
motivation to put
together resources on
my own!
- Amanda I.

I love all of your units. They save me so much time when I'm planning. You have great ideas!

- Rachel R.

I love art and can't wait to use this unit. Thanks for all you do for us busy moms who double as teachers!!

- Amanda J.


# Have fun playing and learning with your students!





### Meet Jamie

Jamie is the founder and C.E.O of Play to Learn Preschool. She has her bachelor's degree in Early Childhood Education and a master's degree in reading education. She has taught in both public and private schools and works tirelessly to create meaningful and delightful preschool experiences for both her virtual and in-person preschool students.

#### Additional Resources:













Play to Learn Preschool