

Rhyming Concentration

To Prepare the Game:

- Print the cards.
- Back the cards onto colored cardstock or printed scrapbook paper.
- Laminate and cut apart.




To Play the Game:

- Spread the cards out face-down into 4 rows of 6.
- Players take turns turning over 2 cards. They say the pictures on the snowmen.
- If the picture rhyme, the player gets to keep the pair.
- If the pictures don't rhyme, the player returns the cards to the face-down
 position and the next player takes a turn.
- Continue playing until all of the rhyming pairs have been found.


©J.White Play to Learn Preschool


















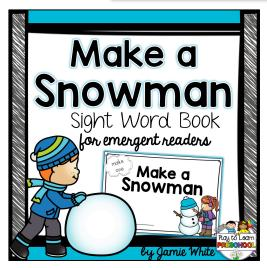


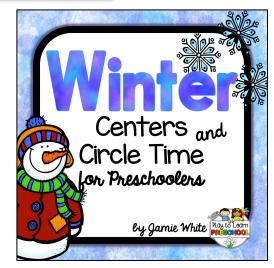
You Might Also Enjoy:

If you liked this product, check out these similar items:



These mitten match games are also perfect for winter!







Play to Learn

Terms of Use

This product was created by Jamie White (Play to Learn Preschool) for your personal use. By purchasing and/or downloading this product, you agree to the following terms. Thank you for respecting my work.

Yes, please! ©

- Please print, copy and use this product with the students in **your** classroom or children in your home.
- Please share the **link** to this product with your friends and colleagues.
- Please take pictures of your class using this product and blog about it. You're welcome to
 post it to Facebook and/or pin on Pinterest. Give <u>credit</u> via hyperlink to Play to Learn
 Preschool.

Please, No. ⊗

- You are not permitted to email this file to anyone. Send them a link to the store instead.
- You may not upload this product to any file sharing site or to your own website.
- Do not share photocopies with other teachers. Please purchase additional licenses (at 50% off) if more than 1 teacher will be using it.
- Please do not claim any of these products as your own.
- You may not copy text, graphics or ideas from this product.

Questions can be sent to Jamie at PTLPreschool@gmail.com













Thank You!

These amazing artists helped to make this product possible.






























(A) = (A) + (A)





Play to Learn











